

AIR CHAMP® PRODUCTS

User Manual



Single Puck Caliper Brakes Model 625 and 1000

MEX (55) 53 63 23 31 MTY (81) 83 54 10 18
ADO QRO (442) 1 95 72 60 ventas@industrialmagza.com

ZZCC. MEX (55) 53 63 23 31 MTY (81) 83 54 10 18 NRIZADO QRO (442) 1 95 72 60 ventas@industrialmagza.com

In accordance with Nexen's established policy of constant product improvement, the specifications contained in this manual are subject to change without notice. Technical data listed in this manual are based on the latest information available at the time of printing and are also subject to change without notice.

Technical Support: 800-843-7445 (651) 484-5900

www.nexengroup.com



WARNING

Read this manual carefully before installation and operation.

Follow Nexen's instructions and integrate this unit into your system with care.

This unit should be installed, operated and maintained by qualified personnel ONLY.

Improper installation can damage your system or cause injury or death.

Comply with all applicable codes.

Nexen Group, Inc. 560 Oak Grove Parkway Vadnais Heights, Minnesota 55127

TABLE OF CONTENTS

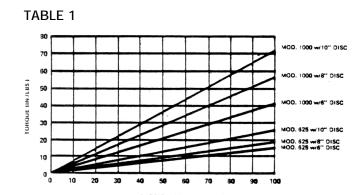
Introduction	1
Installation	- 2
Air connections	2
Replacement Parts	3
Parts List	3
Warranties	4

INTRODUCTION

Read this manual carefully, making full use of its explanations and instructions. The "Know How" of safe, continuous, trouble-free operation depends on the degree of your understanding of the system and your willingness to keep all components in proper operating condition. Pay particular attention to all NOTES, CAUTIONS, and WARNINGS to avoid the risk of personal injury or property damage. It is important to understand that these NOTES, CAUTIONS, and WARNINGS are not exhaustive. Nexen cannot possibly know or evaluate all conceivable methods in which service may be performed, or the possible hazardous consequences of each method. Accordingly, anyone who uses a procedure that is not recommended by Nexen must first satisfy themselves that neither their safety or the safety of the product will be jeopardized by the service method selected.

Nexen's Single Puck Caliper Brakes are the Mighty Mites of caliper brakes. As small as 1-1/4 in. x 1-1/2 in., and as light as 3-1/2 ounces, torque capacities range from 15 to 70 in/lbs at 100 psi (Refer to Table 1).

To obtain optimum performance from your Nexen Single Puck Caliper Brake, familiarize yourself with this manual and the procedures outlined in it.

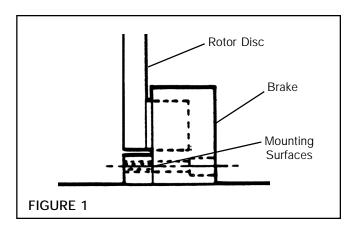


INSTALLATION

- 1. Provide a flat mounting surface below the rotor disc (See Figure 1).
- 2. Drill and tap mounting surface. See Figure 2 and Table 2 for hole locations.
- 3. Using socket head cap screws (#10-24 for Model 625 and 1/4-20 for Model 1000) mount brake (See Figure 1).

NOTE: Allow .030 clearance between Rotor Disc and Brake Housing (See Figure 2)

4. Tighten cap screws to 5 ft/lbs torque for Model 625 and 9 ft/lbs torque for Model 1000.



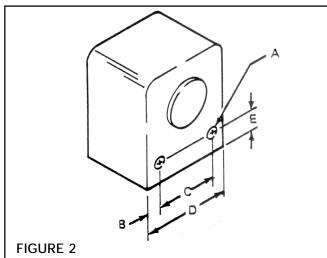


TABLE 2

Dim.	625	1000
А	7/32 in [5.57 mm]	9/32 in [7.41 mm]
В	5/16 in [7.94 mm]	1/4 in [6.35 mm]
С	5/8 in [15.87 mm]	1-1/8 in [28.57 mm]
D	1-1 /4 in [31.75 mm]	1-5/8 in [41.27 mm]
Е	5/16 in [7.94 mm]	.3/8 in [9.52 mm]

AIR CONNECTIONS

Route air line from brake air inlet to control valve. (Model 1000 has 1/8 NPT inlet, for Model 625 use Air Hose, Product No. 857000.)

For quick response, a short air line between the control valve and brake is recommended.

REPLACEMENT PARTS

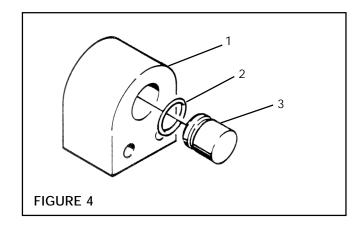
The item or balloon number for all Nexen products is used for part identification on all product parts lists, product price lists, unit assembly drawings, bills of materials, and instruction manuals.

When ordering replacement parts, specify model designation, item number, part description, and quantity. Purchase replacement parts through your local Nexen Distributor.

PARTS LIST

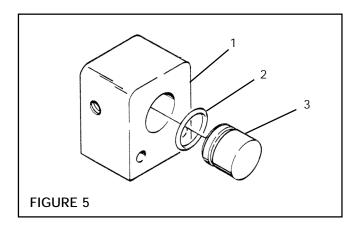
MODEL 625 (See Figure 4)

ITEM	DESCRIPTION	QUANTITY
1	Air Chamber	1
2	Friction Facing	1
3	Seal O-ring	1



MODEL 1000 (See Figure 5)

ITEM	DESCRIPTION	QUANTITY
1	Air Chamber	1
2	Friction Facing	1
3	Seal O-ring	1



WARRANTIES

Warranties

Nexen warrants that the Products will be free from any defects in material or workmanship for a period of 12 months from the date of shipment. NEXEN MAKES NO OTHER WARRANTY, EXPRESS OR IMPLIED, AND ALL IMPLIED WARRANTIES, INCLUDING WITHOUT LIMITATION, IMPLIED WARRANTIES OF MERCHANTABILITY AND FITNESS FOR A PARTICULAR PURPOSE ARE HEREBY DISCLAIMED. This warranty applies only if (a) the Product has been installed, used and maintained in accordance with any applicable Nexen installation or maintenance manual for the Product; (b) the alleged defect is not attributable to normal wear and tear; (c) the Product has not been altered, misused or used for purposes other than those for which it was intended; and (d) Buyer has given written notice of the alleged defect to Nexen, and delivered the allegedly defective Product to Nexen, within one year of the date of shipment.

Exclusive Remedy

The exclusive remedy of the Buyer for any breach of the warranties set out above will be, at the sole discretion of Nexen, a repair or replacement with new, serviceably used or reconditioned Product, or issuance of credit in the amount of the purchase price paid to Nexen by the Buyer for the Products.

Limitation of Nexen's Liability

TO THE EXTENT PERMITTED BY LAW NEXEN SHALL HAVE NO LIABILITY TO BUYER OR ANY OTHER PERSON FOR INCIDENTAL DAMAGES, SPECIAL DAMAGES, CONSEQUENTIAL DAMAGES OR OTHER DAMAGES OF ANY KIND OR NATURE WHATSOEVER, WHETHER ARISING OUT OF BREACH OF WARRANTY OR OTHER BREACH OF CONTRACT, NEGLIGENCE OR OTHER TORT, OR OTHERWISE, EVEN IF NEXEN SHALL HAVE BEEN ADVISED OF THE POSSIBILITY OR LIKELIHOOD OF SUCH POTENTIAL LOSS OR DAMAGE. For all of the purposes hereof, the term "consequential damages" shall include lost profits, penalties, delay images, liquidated damages or other damages and liabilities which Buyer shall be obligated to pay or which Buyer may incur based upon, related to or arising out of its contracts with its customers or other third parties. In no event shall Nexen be liable for any amount of damages in excess of amounts paid by Buyer for Products or services as to which a breach of contract has been determined to exist. The parties expressly agree that the price for the Products and the services was determined in consideration of the limitation on damages set forth herein and such limitation has been specifically bargained for and constitutes an agreed allocation of risk which shall survive the determination of any court of competent jurisdiction that any remedy herein fails of its essential purpose.

Limitation of Damages

In no event shall Nexen be liable for any consequential, indirect, incidental, or special damages of any nature whatsoever, including without limitation, lost profits arising from the sale or use of the Products.

Warranty Claim Procedures

To make a claim under this warranty, the claimant must give written notice of the alleged defect to whom the Product was purchased from and deliver the Product to same within one year of the date on which the alleged defect first became apparent.

nexen

Nexen Group, Inc. 560 Oak Grove Parkway Vadnais Heights, MN 55127 800.843.7445 Fax: 651.286.1099 www.nexengroup.com

ISO 9001 Certified